2.11

DAN1.N / DAN2.N **ON/OFF and Floating Actuators**

Application

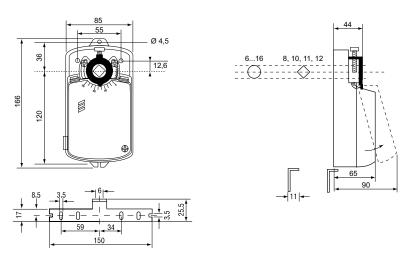
The electric actuators have been specially developed for use with small air dampers in ventilation and air conditioning systems. Thanks to their very small size and clever construction they are also ideal for applications where space is limited.

A key feature of the design is the stem adapter which also incorporates angle-of-rotation limiting and position indication.

Features

- ON/OFF and Floating control
- Load-independent running time
- Up to 5 actuators in parallel operation possible
- Plug-in terminal block connection
- Simple direct-mounting with universal adapter for fitting to 6...16 mm Ø round axis or with Z01DN adapter kit for 8,10,11 and 12 mm square shaft
- Selectable direction of rotation
- Limitation of rotation angle
- Manual release button
- 2 adjustable auxiliary switches
- (See back page for settings)
 Automatic shut-off at end position (overload switch)
- Energy saving at end positions
- Actuators available with 1 m halogen-free cable





Dimensions in mm

Ordering Codes

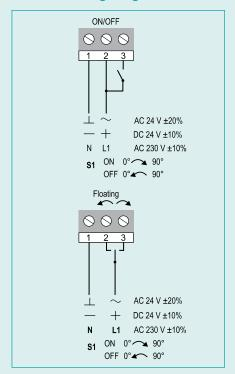
Codes	Descriptions
DAN1.N	AC/DC 24 V
DAN1.SN	AC/DC 24 V, with 2 auxiliary switches
DAN2.N	AC 230 V
DAN2.SN	AC 230 V, with 2 auxiliary switches

DAN1.N / DAN2.N

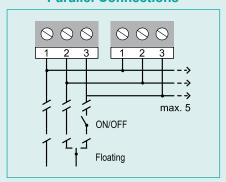
ON/OFF and Floating Actuators

2.11

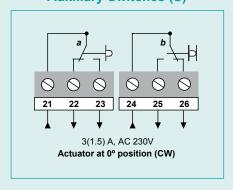
Wiring Diagrams

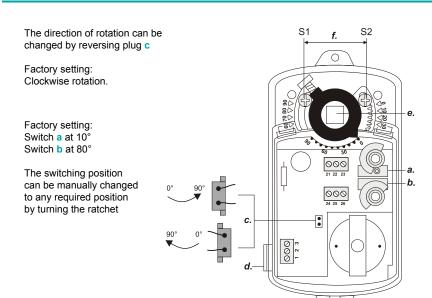


Parallel Connections



Auxiliary Switches (S)

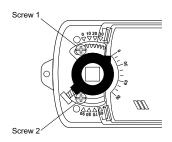




Limitation of rotation angle

Settings

The angle of rotation/working range of 90° can be reduced by up to 30° from each end position by means of screw 1 and 2.



2.11

DAN1.N / DAN2.N ON/OFF and Floating Actuators

Technical Specifications

Actuator	DAN1.N	DAN1.SN	DAN2.N	DAN2.SN	
Torque	4 Nm				
Damper area*	0.8 m ²				
Running Time	35 s				
Supply Voltage	AC/D0	C 24 V	AC 230 V		
Frequency	50-60 Hz				
Power Consumption					
- Running	2.5 W		4.0 W		
- At end position	0.75 W		3.0 W		
Dimensioning	4.1 VA / 3.4 A @ 2 ms		5.0 VA / 0.5 A @ 2 ms		
Control Signal	ON/OFF or Floating				
Position Signal	Mechanical				
Angle of rotation					
- Working range	90° (93°mech.)				
- Limitation	0°30° and 90°60°				
Service life time	60,000 rotations				
Auxiliary Switches	None	3(1.5) A, AC 230 V	None	3(1.5) A, AC 230 V	
- S1 setting range	None	5°85° < adjustable	None	5°85° < adjustable	
Noise level	40 dB (A)				
Protection Class	Ш				
Degree of Protection	IP 42				
Cable aperture connection	M16 x 1.5				
Mode of Action	Type 1				
Ambient conditions					
- Operating temperature	-20+50 °C / IEC 721-3-3				
- Storage temperature	-30+60°C / IEC 721-3-2				
- Humidity	595% r.F. no condensed				
Weight	0.9 Kg				
Service	Maintenance-free				
C Conformity	EMC Directive 2004/108/EC Low Voltage Directive 2006/95/EC				

^{*}Caution: Please note damper manufacturer's information concerning the open/close torque.